

# PFC Device Corporation

PFR20L200CT PFR20L200CTF PFR20L200CTI PFR20L200CTB

# 20A 200V MOS Schottky Rectifier

### Major ratings and characteristics

Characteristics	Values	Units	
I <sub>F(AV)</sub> Rectangular	10 × 2	А	
Waveform	10 X Z		
$V_{RRM}$	200	V	
V <sub>F</sub> @ 10A , Tj=125 °C	0.68	V, typ.	
T <sub>J</sub> Operating Junction	6F to 117F	°C	
Temperature	-65 to +175		

#### **Features**

- Low Forward Voltage Drop
- Reliable High Temperature Operation
- Softest, fast switching capability
- 175°C Operating Junction Temperature
- Lead Free Finish, RoHS Compliant

# TO-220AB ITO-220AB PFR20L200CTB TO-262 TO-263 PIN2 PIN3 Case PIN1

# **Typical Applications**

Device optimized for low forward voltage drop to maximize efficiency in Power Supply applications

## 1. Characteristics

**Maximum Ratings Characteristics** ( $T_A = 25^{\circ}C$  unless otherwise specified)

Parameter	Symbol	Values	Units	
DC Blocking Voltage	$V_{RM}$			
Working Peak Reverse Voltage	$V_{RWM}$	200	Volts	
Peak Repetitive Reverse Voltage	V <sub>RRM</sub>			
Average Rectified Forward Current				
Per device	Io	20	Amps	
(Rated VR-20Khz Square Wave) - 50% duty cycle				
Peak Forward Surge Current - 1/2 60hz	I <sub>FSM</sub>	180	Amps	
Peak Repetitive Reverse Surge Current (2uS-1Khz)	I <sub>RRM</sub>	0.5	Amps	
Typical Thermal Resistance (per leg)				
Package = TO-220AB		2		
Package =ITO-220AB	$R\theta_{Jc}$	4	°C/W	
Package =TO-262		2.5		
Package =TO-263		3		
Isolation voltage (ITO-220 only)	V <sub>AC</sub>	1500	V	
Maximum Rate of Voltage Change ( at Rated $V_R$ )	dv/dt	10000	V/uS	
perating Junction Temperature T <sub>J</sub> - 65 to +175		°C		
Storage Junction Temperature	T <sub>STG</sub>	- 65 to +175		

# **Electrical Characteristics** - **(per leg)** ( $T_A = 25^{\circ}C$ unless otherwise specified)

Parameter	Test Con	ditions	Symbol	Тур.	Max.	Units
Instantaneous	IF = 10 A	$T_J = 25$ °C	VF*		0.86	Volts
Forward Voltage	IF = 10 A	$T_J = 125$ °C	VF"	0.68	0.76	VOILS
Instantaneous	At V <sub>RM</sub>	T <sub>J</sub> = 25 °C	IR*		100	uA
Reverse Current		T <sub>J</sub> = 125 °C			10	mA
* Pulse width < 300 uS, Duty cycle < 2%						

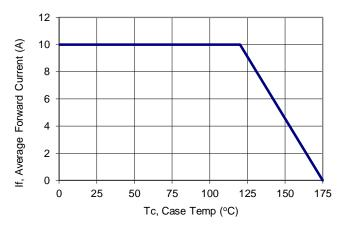


Version 4.4 2 / 7

#### 2. Characteristics Curves

#### **Ratings and Characteristics Curves**

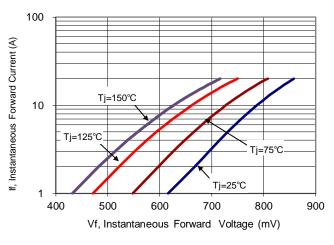
(  $TA = 25^{\circ}C$  unless otherwise specified )

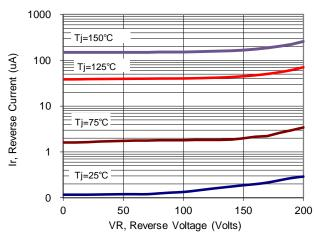


210
(V) tu 150
120
90
90
90
1
10
Number of Cycles at 60 Hz

Figure 1: Current Derating, Case

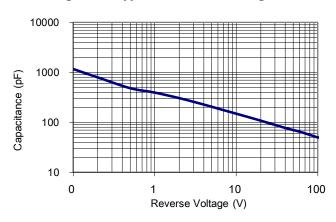
**Figure 2: Maximum Repetitive Surge Current** 





**Figure 3: Typical Forward Voltage** 

**Figure 4: Typical Reverse Current** 



**Figure 5: Typical Junction Capacitance** 



Version 4.4 3 / 7

## 3. Marking information

**Top Marking Rule** 

PFC PFR 20L200CT YYWW ABSH PFR20L200CT = Product Type Marking Code

YYWW = Date Code

YY = Last two digits of year

WW = Week code

AB = Assembly code

S = Series Number

H = Halogen Free (N/A = common molding compound)

PFC PFR 20L200CTF YYWW ABSH PFR20L200CTF = Product Type Marking Code

YYWW = Date Code

YY = Last two digits of year

WW = Week code

AB = Assembly code

S = Series Number

H = Halogen Free (N/A = common molding compound)

PFC PFR 20L200CTI YYWW ABSH PFR20L200CTI = Product Type Marking Code

YYWW = Date Code

YY = Last two digits of year

WW = Week code

AB = Assembly code

S = Series Number

H = Halogen Free (N/A = common molding compound)

PFC PFR 20L200CTB YYWW ABSH PFR20L200CTB = Product Type Marking Code

YYWW = Date Code

YY = Last two digits of year

WW = Week code

AB = Assembly code

S = Series Number

H = Halogen Free (N/A = common molding compound)

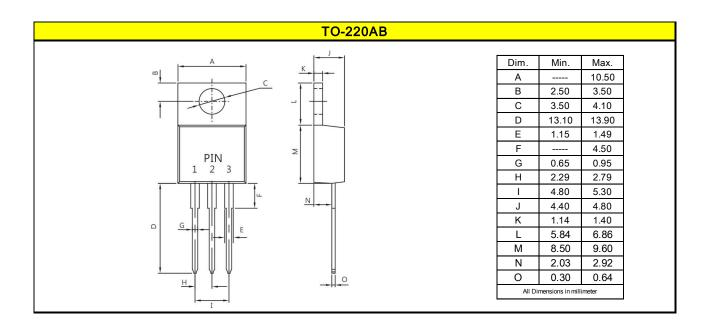


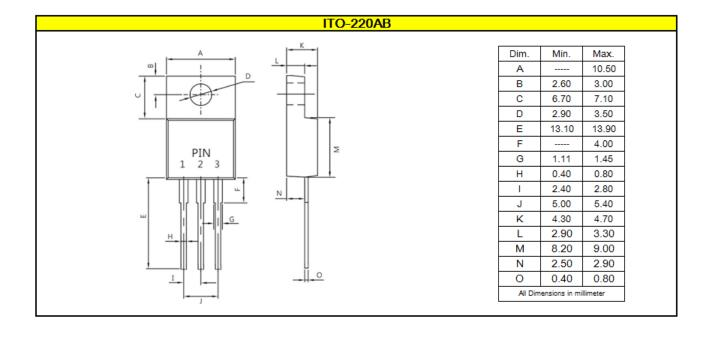
Version 4.4

4/7

# 4. Package information

#### Package Outline Dimensions millimeters

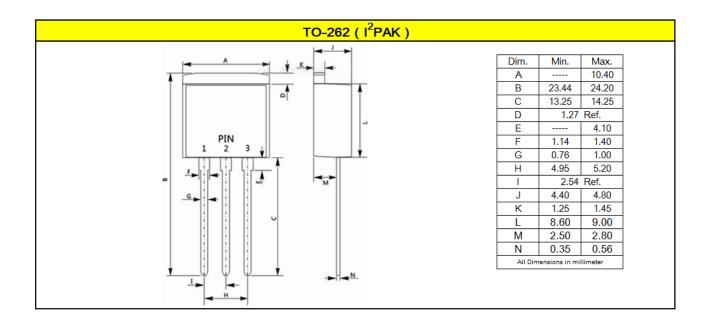


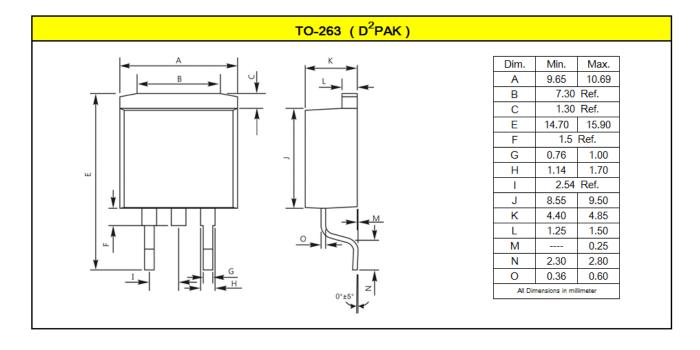




Version 4.4 5 / 7

#### Package Outline Dimensions millimeters







Version 4.4 6 / 7

# 5. Ordering information

Part Number	Package	Delivery mode
PFR20L200CT	TO-220AB	50 pieces / tube
PFR20L200CTF	ITO-220AB	50 pieces / tube
PFR20L200CTI	TO-262	50 pieces / tube
PFR20L200CTB	TO-263	800 pieces / 13" diameter reel

Note: For Halogen Free molding compound, add "H" suffix to part number above.

#### Mechanical

Molder Plastic: UL Flammability Classification Rating 94V-0

Device Weight: 0.07 ounces (1.96grams) - TO-220AB

0.06 ounces (1.74grams) - ITO-220AB0.05 ounces (1.45 grams) - TO-2620.04 ounces (1.16 grams) - TO-263

■ Mounting Torque: Recommended 4~5 kg-cm.

PFC Device Corp reserves the right to make changes without further notice to any products herein. PFC Device Corp makes no warranty, representation or guarantee regarding the suitability of its products for any particular purpose, nor does PFC Device Corp assume any liability arising out of the application or use of any product or circuit, and specifically disclaims any and all liability, including without limitation special, consequential or incidental damages. "Typical" parameters which may be provided in PFC Device Corp data sheets and/or specifications can and do vary in different applications and actual performance may vary over time. All operating parameters, including "Typical" must be validated for each customer application by customer's technical experts. PFC Device Corp does not convey any license under its patent rights nor the rights of others. PFC Device Corp products are not designed, intended, or authorized for use as components in systems intended for surgical implant into the body, or other applications intended to support or sustain life, or for any other application in which the failure of the PFC Device Corp product could create a situation where personal injury or death may occur. Should Buyer purchase or use PFC Device Corp products for any such unintended or unauthorized application, Buyer shall indemnify and hold PFC Device Corp and its officers, employees, subsidiaries, affiliates, and distributors harmless against all claims, costs, damages, and expenses, and reasonable attorney fees arising out of, directly or indirectly, any claim of personal injury or death associated with such unintended or unauthorized use, even if such claim alleges that PFC Device Corp was negligent regarding the design or manufacture of the part.



Version 4.4 7 / 7