

www.sz-hotland.com



Part number	L0(uH) Inductance ±20% @0A(µH)	Rdc (mΩ) @25°C		Heat Rating Current DC Amps. Idc (A)	Saturation Current DC Amps Isat (A)	
		Тур.	Max.	Тур.	Тур.	
MCF-1350-R36-N2	0.36	0.77	1.10	41.00	60.00	
MCF-1350-R47-N2	0.47	1.00	1.40	35.00	56.00	
MCF-1350-R56-N2	0.56	1.2	1.50	36.0	50	
MCF-1350-R68-N2	0.68	1.3	1.50	32.0	40	
MCF-1350-1R0-N2	1.00	1.90	2.20	26.00	35.00	
MCF-1350-1R5-N2	1.50	2.70	3.20	23.00	32.00	
MCF-1350-2R2-N2	2.20	4.00	5.00	15.00	25.00	
MCF-1350-3R3-N2	3.30	7.50	9.00	12.00	23.00	
MCF-1350-4R7-N2	4.70	12.00	14.00	11.00	17.00	
MCF-1350-5R6-N2	5.60	13.00	15.00	10.50	15.00	
MCF-1350-6R8-N2	6.80	15.00	18.00	10.00	14.00	
MCF-1350-8R2-N2	8.20	17.00	20.00	9.00	13.00	
MCF-1350-100-N2	10.00	22.00	25.00	8.00	12.00	

X Note:

- All test data is reference to 25[°]C ambient.
- Test Condition: 100KHz, 1.0Vrms
- Isat : DC current (A) that will cause L0 to drop approximately 30%
- Operat between temperature range -55℃ to +125℃ The part temperature (ambient + temp rise) should not exceed 125℃ under the worst case operating conditions. Circuit design, component. PWB trace size and thickness, airflow and other cooling provision all affect the part temperature. Part temperature should be verified in the end application.
- The rated current as listed is either the saturation current or the heating current depending on which value is lower.

※ Features

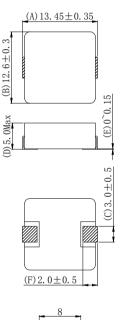
- High performance (Isat) realized by metal dust core.
- Low profile: Thickness max.5.0mm
- Low loss and low resistance
- Capable of corresponding high frequency (1MHz)
- 100% lead (Pb) free meet RoHS s


※ Application

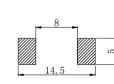
DC/DC converters for laptop motherboards/CPU
Thin type of on-board power supply module for
Voltage regulator VRM for server

Dimensions in inches (unit:mm)

(B) 12. 6 ± 0 .







(F) 2. 0 ± 0.5

 $(E) 0^{\sim} 0$

Suggested pad layout Dimensions are in mm

the diagram above applies to values 2.2uH and below

Suggested pad layout Dimensions are in mm

the diagram above applies to values 2.2uH and above

※ Regulation of Part number

MC F	Ξ	<u>1350</u>	2R2	=	<u>N</u>	2
1 2		3	4		(5)	6

- ① Molding Choke;
- ② Mold Categories:F;
- ③ Dimensions(unit:mm):13.0x13.0x5.0;

- (4) Inductance Value:2R2=2.2µH;
- ⑤ The Material Code;
- ⑥ Material Type;

