RoHS	Compliance	
ILUIID	Compilance	

Document No. : K-0700
Date : 2018/2/1
Page : 1 OF 9

# **SPECIFICATIONS**

Messrs. Top Pacific (HK) Ltd.	Approved by

Product	CRYSTAL UNIT
Type of Holder	CMJ206T
Nominal Frequency	32.768 kHz
Customer's Parts Number	
Our Parts Number	CMJ206T32768DZBT

Sales CITIZEN FINEDEVICE CO., LTD. Miyota Works. Crystal Devices Department.

Manufacturer 4107-5, MIYOTA, MIYOTA-MACHI, KITASAKU-GUN, NAGANO, 389-0295, JAPAN

TEL: +81-267-31-1111 FAX: +81-267-31-1129

# **Revision History**

Document No. : K-0700 Date : 2018/2/1 Page : 2 OF 9

Record Revision number  1 st		Page	Section	Changes	Prepared	
	Date				Prepared	
	2018/2/1					

Document № : K-0700
Date : 2018/2/1
Page : 3 OF 9

## 1. Scope

This document contains specifications for the crystal unit to be supplied by CITIZEN FINEDEVICE CO.,LTD.

- 1.1 If something defined ambiguously or undefined in document happened, the customer and CITIZEN FINEDEVICE would discuss and take necessary steps by mutual consent.
- 1.2 Product test data can't be attached to this document.

  The contents except Electrical Specifications are subject the change without notice.
- 1.3 This product is not authorized for use as a critical component in life support devices or systems.

# 2. Electrical Specifications

2.1 Nominal Frequency	32.768 kHz
-----------------------	------------

2.2 Operating Temperature Range 
$$-40 \sim +85^{\circ}\text{C}$$

2.3 Storage Temperature Range 
$$-55 \sim +125^{\circ}\text{C}$$

2.5 Frequency Tolerance over Turnover Temp.;25±5°C

Operating Temperature Range Temp.Coefficient: -0.034±0.006ppm/°C<sup>2</sup>

2.6 Equivalent Series Resistance  $50k\Omega$  Max. at  $25^{\circ}$ C

2.7 Insulation Resistance 500M $\Omega$  Min./DC100V $\pm$ 15V

#### 3. Test Conditions

3.1 Load Capacitance 6.0pF

This Load Capacitance has been fixed on customer's

request.

3.2 Level of Drive 1µW Max.

Document No. : K-0700
Date : 2018/2/1
Page : 4 OF 9

## 4. Mechanical and Environmental Tests

	Test Name	Test Conditions	Criteria No.			
1.Mechanical Tests						
1-1	1 Shock Drop 3 times from the height of 75 cm onto hard wooden board with thickness of 3 cm.					
1-2	Vibration	Vibration Frequency: 10∼500 Hz, 1.5mm, full wave, or acceleration 10G,	A			
		Cycle: 1.5 minutes, Direction: X.Y.Z.				
		Time: 2 hours in each direction, for 6 hours in total.				
1-3	Lead Pull	Weight: 0.5kg, Time: 30±5 seconds.	A·C			
1-4	Solderability	After applying RMA flux, dip in solder. Dipping Time: 5±0.5seconds.	D			
		Soldering Temperature : 230±5 °C.				
1-5	Reflow Soldering	See Fig.1 reflow condition.	В			
	Heat Resistance					
1-6	Sealing Tightness	Leak rate shall be measured by using Helium Leak Detector.	Е			
2. Environmental Tests						
2-1	Storage In	Expose the sample in an inoperative mode to 500 hours at -40°C.	A			
	Low Temperature					
2-2	Storage In	Expose the sample in an inoperative mode to 500 hours at +85°C.	В			
	High Temperature					
2-3	Humidity	Expose the sample in an inoperative mode to 500 hours at +65°C, and 95%RH.	В			
2-4	Thermal Shock	Subject the sample to 5 temperature variation cycles at -40°C for 30 minutes and	A			
		+100°C for the next 30 minutes in each cycle.				

#### Criteria

Criteria No.	Criteria						
A	Any variation between the pre- and post-test frequencies shall remain within ±5ppm.						
	The equivalent series resistance shall remain within its specified tolerance range after the post-test.						
В	Any variation between the pre- and post-test frequencies shall remain within ±10ppm.						
	The equivalent series resistance shall remain within its specified tolerance range, after the post-test.						
С	After each test, no visible damage, nor the hermetic seal break down.						
D	At least 90% of each dipped area shall be covered by fresh solder.						
Е	$1\times10^{-2}$ µPa·m <sup>3</sup> /s Max.						

% Measurements should be taken place at 25±2°C after each test, the samples shall be left at 25°C for one to two hours.

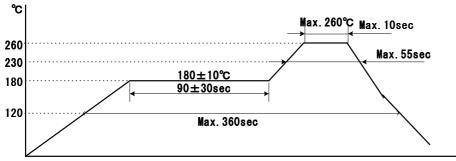


Fig. 1

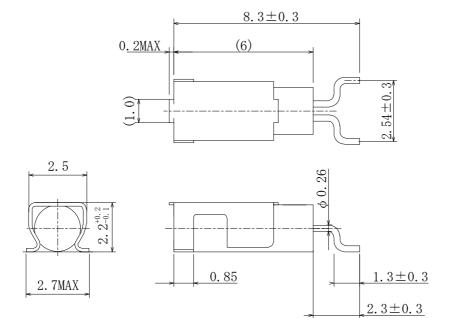
Document No. : K-0700

Date : 2018/2/1

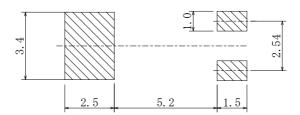
Page : 5 OF 9

# 5. Dimensions

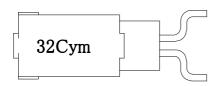
(unit:mm)



# 6. Solder Pad Layout



# 7. Marking Standards



32C: Manufacture's ID Code

y: The last digit of production year.m: Production month.(See Table 1)

Table 1

Month	1	2		9	10	11	12
Code	1	2	•••	9	X	Y	Z

Document No. : K-0700
Date : 2018/2/1
Page : 6 OF 9

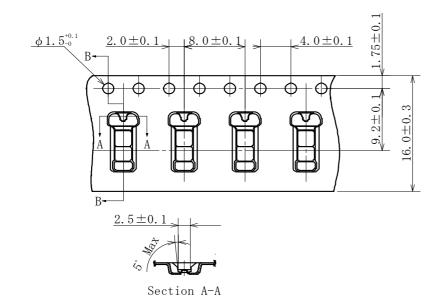
# 8. Packing

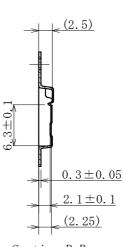
# (1) Taping Specification

Conforming to JIS C 0806-3

# [Tape Dimensions]

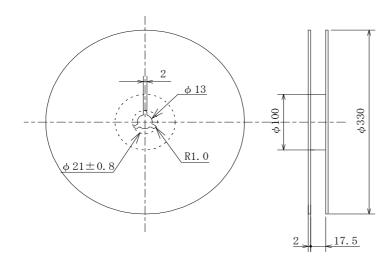
(unit:mm)





Section B-B

# [Reel Dimensions]

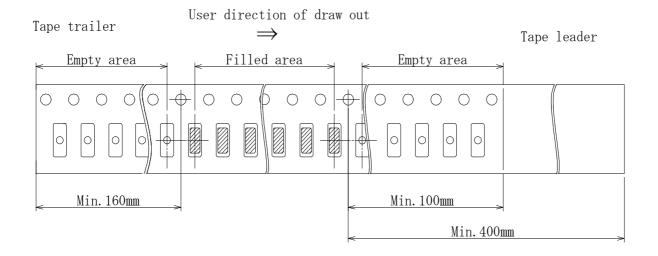


Document No. : K-0700

Date : 2018/2/1

Page : 7 OF 9

# [Packing]



## (2) Inner Carton

## [Bar Code Label Item]

a: Customer P/N

b:Lot.No.

c:CITIZEN P/N

d:Ctl No

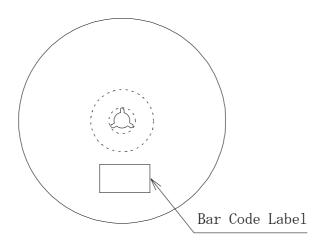
e:Date Code yy: The last 2 digits of shipment year

ww: Week Code

f:Quantity

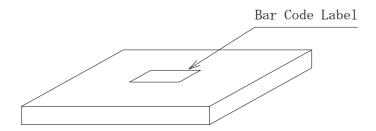
g:Country Code CN=China/JP=Japan

# [Reel]



Document No. : K-0700
Date : 2018/2/1
Page : 8 OF 9

## [Inner Carton for 1reel]



#### (3) Quantity

3000pcs/reel

# 9. Storage Condition

9.1 Storage Condition Temperature  $5 \sim 35^{\circ}\text{C}$ 

Humidity  $45 \sim 75\%$ 

9.2 A period of guarantee Twelve months

#### 10. Manufacturer

(Domestic) CITIZEN FINEDEVICE CO., LTD. Miyota Works.

4107-5, MIYOTA, MIYOTA-MACHI, KITASAKU-GUN, NAGANO, 389-0295, JAPAN

TEL: +81-267-31-1111

Country of Origin: JAPAN

(Oversea) MASTER CROWN ELECTRONICS (WUZHOU) LIMITED.

No3 BUILDING 137.XINXING ER ROAD, WUZHOU, GUANGXI, CHINA

TEL: +86-774-3863148

Country of Origin: CHINA

\* This manufacture is under the control of CITIZEN FINEDEVICE CO., LTD.

## 11. Ozone Depleting Substance (ODS)

This Product doesn't use the class I ODS at any of production processes, and component parts.

Document No. : K-0700

Date : 2018/2/1

Page : 9 OF 9

### 12. Precautionary Statement

#### 12-1 When dropped by mistake

The crystal products are designed and manufactured to resist physical shocks. However,in the event the crystal is subjected to excessive impact such as being dropped onto the floor or giving shocks during mounting. Need to make sure its satisfactory performance before using it.

### 12-2 Mounting of quartz crystal units onto circuit board

When using an automatic loading machine, test and confirm to cause on the crystal products before mounting.

Bending the circuit board in the process of cleaving boards after mounting and soldering crystal products may cause peeling off the soldering or package cracks by mechanical stress. Please be sure that the layout of crystal products position is on the less stressed and the cleaving process is under less stressed for crystal products.

#### 12-3 Cleaning

- (1) Crystal products may be affected and destroyed at worst by ultrasonic cleaning. Please be sure to check if your cleaning process affects any damage to crystal products prior to use.
- (2) Some kind of cleaning fluid may cause any damage to crystal products . Please be sure to check suitability of the cleaning fluid in advance.

#### 12-4 Storage

Storage of Crystal products under higher temperature or high humidity for a long term may affect frequency stability or solderability. Please store the Crystal products under the normal temperature and humidity without exposing to direct sunlight and dew condensation, and avoid the storage of Crystal products for more than 6 months, and mount them as soon as possible after unpacking.

### 12-5 Replacement

If the defect is caused by our company within one year from the delivery time, we provide the replacements with free of charge.

#### **13.** Note

13-1 CITIZEN FINEDEVICE CO., LTD. absolutely does not assume any liability for the occurrence of any defectives recalls and etc. caused by inadequate use beyond the specifications.

- 13-2 CITIZEN FINEDEVICE CO., LTD. absolutely does not assume any liability for the occurrence of any losses caused by customers products used it in this specifications or infringement of any rights, which is industrial property, intellectual property and other rights of third party.
- 13-3 The product in this specifications are designed to be used for general electronic equipment. It is absolutely recommended to consult with our sales representative in advance if you plan to use it for medical equipment, safety control device and others that are requiring extremely high quality and reliability.
  CITIZEN FINEDEVICE CO., LTD. does not assume any liability for using it for the applications as above may cause any losses.

 Document №
 :
 K-0700

 Date
 :
 2018/2/1

 Page
 :
 10 OF 10