Customer:

SPECIFICATIONS

Customer P/N: ACM- ☐ Series						
Drawing No:						
Quantity:	0	Pcs.	Date :	201	17/09/06	
Chilisin P/N:		A	CM- 🗌 Serie	es/參照		
			CIFICATION CEPTED BY:	N		
COMPONEN	T	<u> </u>	OLF ILD DI.			
ENGINEER						
ELECTRICA	L					
ENGINEER						
MECHANICA						
ENGINEER						
APPROVED)					
REJECTED						
For Customer approv	al Only					
Qualification Status:	ar Only ☐ Fu	п П	Restricted	☐ Rejected		
Approved By		rified By	Re-ched		Checked By	
comments:						

Meled Electronics Co., Ltd.

Version change history

Rev.	Effective Date	Changed Contents	Change Reasons	Approved By	
01	1	New release	I	1	

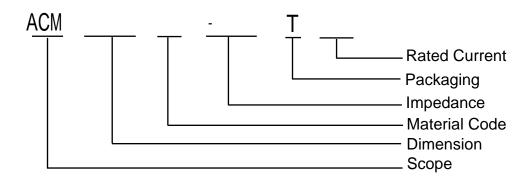
1. Features

- 1. High common mode impedance at high frequency cause excellent noise suppression performance.
- 2. ACM series realizes small size and low profile.
- 3. 100% Lead(Pb) & Halogen-Free and RoHS compliant.
- 4. Operating temperature-40~+125 $^{\circ}$ C (Including self temperature rise)

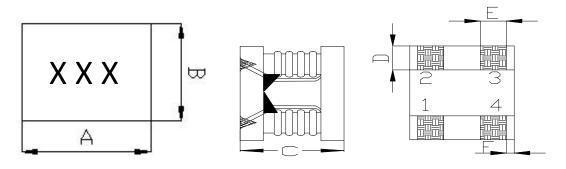
2.APPLICATIONS

- USB2.0 of IEEE1394, PC, peripheral equipments, small digital AV equipments, etc.
- LVDS lines of Note PC, LCD
- Audio lines

3 PRODUCT IDENTIFICATION



4. ShapeandDimensions




[Table 4-1]

Unit: mm [ir	nch]	
--------------	------	--

Part Number	Α	В	С	D	E	F
ACM100805	10.0±0.3	8.0±0.3	5.0 ± 0.3	2.55typ	2.00typ	0.60typ

5. Circuit Diagram





Appendix A: Electrical Characteristics

I. ACM100805 Series Common Mode Filter

Part Number	Z(Ω) 100MHz/0.1V	RDC (mΩ)	Rated Current (A)	IR (MΩ)	Rated Voltage (V)
	Тур	Max	Max	Min	Max
ACM100805□-401T70	400	6.5	7.0	10	50
ACM100805□-751T50	750	10	5.0	10	50
ACM100805□-470T35	300	90	3.5	10	50
ACM100805□-102T100	1000	15	10.0	10	50