KA-2810ASURSK

2.8 x 0.8 mm Right Angle SMD Chip LED Lamp



DESCRIPTIONS

- The Hyper Red source color devices are made with AlGaInP on GaAs substrate Light Emitting Diode
- · Electrostatic discharge and power surge could damage the LEDs
- . It is recommended to use a wrist band or anti-electrostatic glove when handling the LEDs
- · All devices, equipments and machineries must be electrically grounded

FEATURES

- 2.8 x 1.2 x 0.8 mm right angle SMD LED, 0.8 mm thickness
- Low power consumption
- · Ideal for backlight and indicator
- Package: 2000 pcs / reel
- Moisture sensitivity level: 3
- RoHS compliant

APPLICATIONS

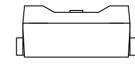
- · Backlight
- · Status indicator
- · Home and smart appliances
- Wearable and portable devices
- · Healthcare applications

ATTENTION

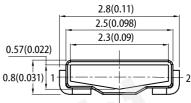
Observe precautions for handling electrostatic discharge sensitive devices

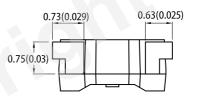


PACKAGE DIMENSIONS

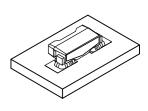






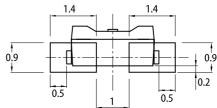






RECOMMENDED SOLDERING PATTERN

(units : mm; tolerance : ± 0.1)



All dimensions are in millimeters (inches).
 Tolerance is ±0.1(0.004") unless otherwise noted.

The specifications, characteristics and technical data described in the datasheet are subject to change without prior notice.
 The device has a single mounting surface. The device must be mounted according to the specifications.

SELECTION GUIDE

Part Number	Emitting Color (Material)	Lens Type	lv (mcd) @ 20mA ^[2]		Viewing Angle ^[1]	
			Min.	Тур.	201/2	
KA-2810ASURSK	Hyper Red (AlGaInP)	Water Clear	150	300	110°	
			*40	*100	110°	

Notes

1.01/2 is the angle from optical centerline where the luminous intensity is 1/2 of the optical peak value.

Luminous intensity / luminous flux: +/-15%.
 Luminous intensity value is traceable to CIE127-2007 standards.

KA-2810ASURSK

ELECTRICAL / OPTICAL CHARACTERISTICS at T_A=25°C

Deservator	Querra ha h		Value			
Parameter	Symbol Emitting Color		Тур.	Max.	Unit	
Wavelength at Peak Emission I_F = 20mA	λ_{peak}	Hyper Red	645	-	nm	
Dominant Wavelength I_F = 20mA	λ_{dom} ^[1]	Hyper Red	630	-	nm	
Spectral Bandwidth at 50% Φ REL MAX I _F = 20mA	Δλ	Hyper Red	28	-	nm	
Capacitance	С	Hyper Red	35	-	pF	
Forward Voltage I_F = 20mA	V _F ^[2]	Hyper Red	1.95	2.5	V	
Reverse Current (V _R = 5V)	I _R	Hyper Red	-	10	μΑ	
Temperature Coefficient of λ_{peak} I_F = 20mA, -10°C $\leq T \leq 85^\circ C$	TC _{λpeak}	Hyper Red	0.14	-	nm/°C	
Temperature Coefficient of λ_{dom} I_F = 20mA, -10°C $\leq T \leq 85^\circ C$	TC _{λdom}	Hyper Red	0.05	-	nm/°C	
Temperature Coefficient of $~V_F$ I_F = 20mA, -10°C \leq T \leq 85°C	TCv	Hyper Red	-1.9	-	mV/°C	

Notes:

The dominant wavelength (λd) above is the setup value of the sorting machine. (Tolerance λd : ±1nm.)
 Forward voltage: ±0.1V.
 Wavelength value is traceable to CIE127-2007 standards.
 Excess driving current and / or operating temperature higher than recommended conditions may result in severe light degradation or premature failure.

ABSOLUTE MAXIMUM RATINGS at T_A=25°C

Parameter	Symbol	Value	Unit
Power Dissipation	P _D	75	mW
Reverse Voltage	V _R	5	V
Junction Temperature	Tj	115	°C
Operating Temperature	T _{op}	-40 to +85	°C
Storage Temperature	T _{stg}	-40 to +85	°C
DC Forward Current	I _F	30	mA
Peak Forward Current	I _{FM} ^[1]	185	mA
Electrostatic Discharge Threshold (HBM)	-	3000	V
Thermal Resistance (Junction / Ambient)	R _{th JA} ^[2]	295	°C/W
Thermal Resistance (Junction / Solder point)	$R_{thJS}^{[2]}$	170	°C/W

Notes: 1. 1/10 Duty Cycle, 0.1ms Pulse Width. 2. R_{In JA}, R_{In JS} Results from mounting on PC board FR4 (pad size ≥ 16 mm² per pad). 3. Relative humidity levels maintained between 40% and 60% in production area are recommended to avoid the build-up of static electricity – Ref JEDEC/JESD625-A and JEDEC/J-STD-033.

Forward Current vs. Forward Voltage

Forward voltage (V)

T_a = 25 °C

50

40

30

20

10

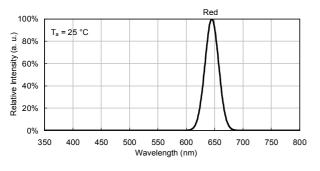
0

1.5 1.7 1.9 2.1 2.3

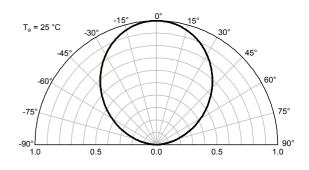
Forward current (mA)

TECHNICAL DATA

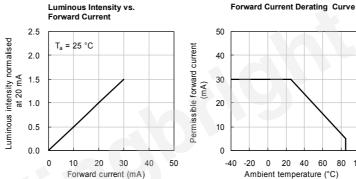
RELATIVE INTENSITY vs. WAVELENGTH



SPATIAL DISTRIBUTION



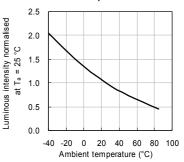
HYPER RED



-40 -20 0 20 40 60 80 100 Ambient temperature (°C)

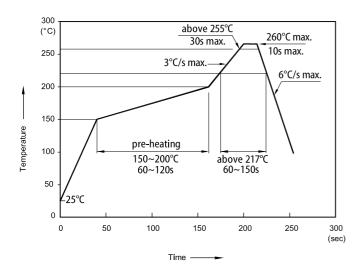
Luminous Intensity vs. Ambient Temperature

KA-2810ASURSK



REFLOW SOLDERING PROFILE for LEAD-FREE SMD PROCESS

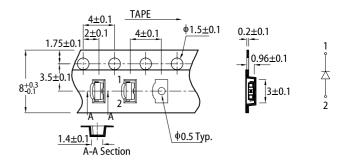
2.5



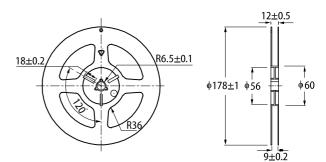
Notes

- Notes:
 Don't cause stress to the LEDs while it is exposed to high temperature.
 The maximum number of reflow soldering passes is 2 times.
 Reflow soldering is recommended. Other soldering methods are not recommended as they might cause damage to the product.

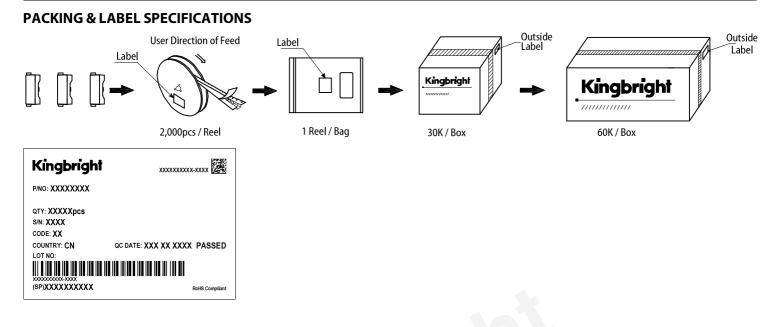
TAPE SPECIFICATIONS (units:mm)



REEL DIMENSION (units : mm)



KA-2810ASURSK



HANDLING PRECAUTIONS

Compare to epoxy encapsulant that is hard and brittle, silicone is softer and flexible. Although its characteristic significantly reduces thermal stress, it is more susceptible to damage by external mechanical force. As a result, special handling precautions need to be observed during assembly using silicone encapsulated LED products. Failure to comply might lead to damage and premature failure of the LED.

1. Do not directly touch or handle the silicone lens surface. It may damage the internal circuitry.



2. As silicone encapsulation is permeable to gases, some corrosive substances such as H₂S might corrode silver plating of lead frame. Special care should be taken if an LED with silicone encapsulation is to be used near such substances.

PRECAUTIONARY NOTES

- The information included in this document reflects representative usage scenarios and is intended for technical reference only. The part number, type, and specifications mentioned in this document are subject to future change and improvement without notice. Before production usage customer should refer to the latest datasheet for the updated specifications. 2.
- When using the products referenced in this document, please make sure the product is being operated within the environmental and electrical limits specified in the datasheet. If 3.
- The contents and information of this document may not be respondued or re-transmitted without prevention of this document may be available at <u>https://www.Kingbright.com/application_notes</u> 4.