

1A, 50V - 1000V Glass Passivated Rectifier

FEATURES

- Low forward voltage drop
- High current capability
- High reliability
- High surge current capability
- 3mm miniature body
- Compliant to RoHS Directive 2011/65/EU and in accordance to WEEE 2002/96/EC
- Halogen-free according to IEC 61249-2-21

A D	DI.	ICA	TI		NC
AP	ГL	ICA		u	143

- High frequency rectification
- Freewheeling application
- Switching mode converters and inverters in computer and telecommunication

MECHANICAL DATA

- Case: TS-1
- Molding compound meets UL 94V-0 flammability rating
- Packing code with suffix "G" means green compound (halogen-free)
- Terminal: Pure tin plated leads, solderable per J-STD-002
- Meet JESD 201 class 1A whisker test
- Polarity: As marked
- Weight: 0.2 g (approximately)

KEY PARAMETERS						
PARAMETER	VALUE	UNIT				
I _{F(AV)}	1	Α				
V_{RRM}	50 - 1000	V				
I _{FSM}	30	Α				
T_{JMAX}	150	ů				
Package	TS-1					
Configuration	Single Die					





TS-1

PARAMETER	SYMBOL	1T1G-K	1T2G-K	1T3G-K	1T4G-K	1T5G-K	1T6G-K	1T7G-K	UNIT
Marking code on the device		1T1G	1T2G	1T3G	1T4G	1T5G	1T6G	1T7G	
Repetitive peak reverse voltage	V_{RRM}	50	100	200	400	600	800	1000	V
Reverse voltage, total rms value	V _{R(RMS)}	35	70	140	280	420	560	700	V
Forward current	I _{F(AV)}				1				Α
Surge peak forward current, 8.3 ms single half sine-wave superimposed on rated load per diode	I _{FSM}	30				А			
Junction temperature	TJ	- 55 to +150				°C			
Storage temperature	T _{STG}	- 55 to +150				°C			

1



THERMAL PERFORMANCE							
PARAMETER	SYMBOL	LIMIT	UNIT				
Junction-to-ambient thermal resistance	$R_{\Theta JA}$	100	°C/W				

PARAMETER	CONDITIONS	SYMBOL	TYP	MAX	UNIT	
PARAMETER		CONDITIONS	STWBUL	IIP	IVIAA	UNII
	1T1G-K		V _F	_	1.1	V
	1T2G-K			-	1.1	V
	1T3G-K			-	1.0	V
Forward voltage per diode (1)	1T4G-K	I _F = 1A,T _J = 25°C				
	1T5G-K					
	1T6G-K					
	1T7G-K					
Reverse current @ rated V _R per diode ⁽²⁾		T _J = 25°C		ı	5	μΑ
		T _J = 125°C	l _R	-	100	μΑ
Junction capacitance		1 MHz, V _R =4.0V	CJ	10	-	pF

Notes:

- 1. Pulse test with PW=0.3 ms
- 2. Pulse test with PW=30 ms

ORDERING	ORDERING INFORMATION								
PART NO.	PACKING CODE	PACKING CODE SUFFIX	PACKAGE	PACKING					
	A0		TS-1	3,000 / Ammo box (52mm taping)					
1TxG-K	A1	G	TS-1	3,000 / Ammo box (26mm taping)					
(Note 1, 2)	R0		TS-1	5,000 / 13" Paper reel					
	В0		TS-1	1,000 / Bulk packing					

- 1. "x" defines voltage from 50V (1T1G-K) to 1000V (1T7G-K)
- 2. Whole series with green compound (halogen-free)

EXAMPLE P/N								
EXAMPLE P/N	PART NO.	PACKING CODE	PACKING CODE SUFFIX	DESCRIPTION				
1T1G-K A0G	1T1G-K	A0	G	Green compound				



CHARACTERISTICS CURVES

 $(T_A = 25^{\circ}C \text{ unless otherwise noted})$

Fig.1 Forward Current Derating Curve

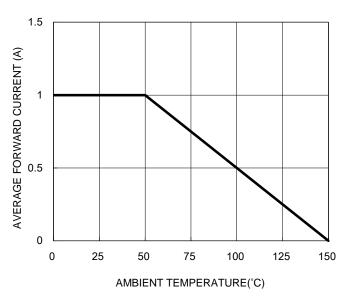


Fig.2 Typical Junction Capacitance

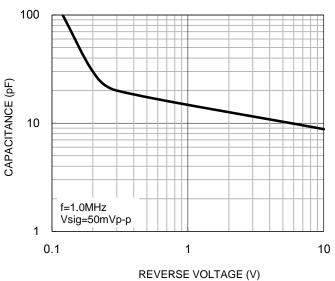


Fig.3 Typical Reverse Characteristics

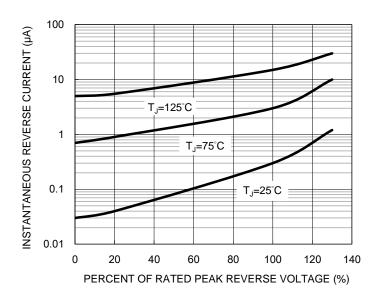
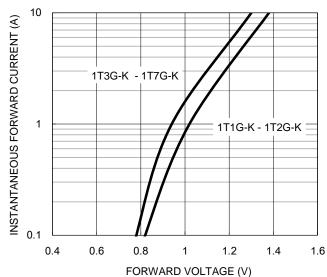


Fig.4 Typical Forward Characteristics





CHARACTERISTICS CURVES

(T_A = 25°C unless otherwise noted)

Fig.5 Maximum Non-repetitive Forward Surge Current

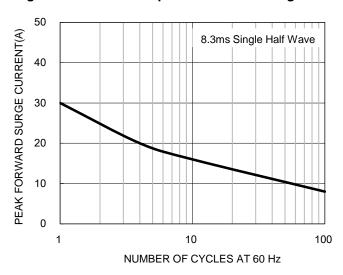
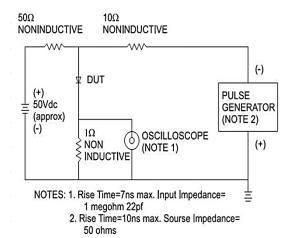
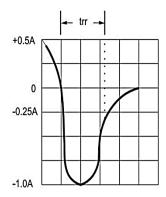


Fig.6 Reverse Recovery Time Characteristic And Test Circuit Diagram



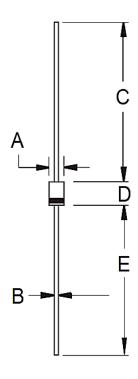






PACKAGE OUTLINE DIMENSIONS

TS-1



DIM.	Unit (ı	mm)	Unit (inch)		
DIIVI.	Min	Max	Min	Max	
Α	2.00	2.70	0.079	0.106	
В	0.53	0.64	0.021	0.025	
С	25.40	-	1.000	-	
D	3.00	3.30	0.118	0.130	
E	25.40	-	1.000	-	

MARKING DIAGRAM



= Marking Code= Green Compound P/N G ΥW

= Date Code F = Factory Code



Taiwan Semiconductor

Notice

Specifications of the products displayed herein are subject to change without notice. TSC or anyone on its behalf, assumes no responsibility or liability for any errors or inaccuracies.

Information contained herein is intended to provide a product description only. No license, express or implied, to any intellectual property rights is granted by this document. Except as provided in TSC's terms and conditions of sale for such products, TSC assumes no liability whatsoever, and disclaims any express or implied warranty, relating to sale and/or use of TSC products including liability or warranties relating to fitness for a particular purpose, merchantability, or infringement of any patent, copyright, or other intellectual property right.

The products shown herein are not designed for use in medical, life-saving, or life-sustaining applications. Customers using or selling these products for use in such applications do so at their own risk and agree to fully indemnify TSC for any damages resulting from such improper use or sale.