


# 5.0SMDJ-H Series

## General Information

The 5.0SMDJ-H series is designed to protect voltage sensitive components from high voltage, high energy transients. They have excellent clamping capability, high surge capability, low zener impedance and fast response time. The 5.0SMDJ-H series is supplied in YINT Semiconductor's exclusive, cost-effective, highly reliable and is ideally suited for use in communication systems, automotive, numerical controls, process controls, medical equipment, business machines, power supplies and many other industrial/consumer Applications.

### Features

- Case: DO-214AB/SMC
- For surface mounted applications in order to optimize board space.
- Polarity: Color band denoted positive end (cathode) except Bidirectional.
- Typical failure mode is short from over-specified voltage or current
- High Temperature soldering:260°C/10 seconds at terminals.
- Terminal: Solder plated, solderable per MIL-STD-750, Method 2026.



Molded plastic glass passivated junction.

#### Applications

TVS devices are ideal for the protection of I/O Interfaces, V<sub>CC</sub> bus and other vulnerable circuits used in Telecom, Computer, Industrial and Consumer electronic applications.

Electrical Characteristics (@ T <sub>A</sub> = 25°C Unless Otherwise Noted)								
Parameter	Symbol	Value	Unit					
Minimum Peak Pulse Power Dissipation (T = 1 ms) (note 2)	Р <sub>РК</sub>	5000	Watts					
Peak Forward Surge Current 8.3 ms Single Half Sine Wave Superimposed on Rated Load (JEDEC Method) (Note 3)	I <sub>FSM</sub>	300	Amps					
Steady State Power Dissipation @ TL = 50 °C	P <sub>M(AV)</sub>	6.5	Watts					
Maximum Instantaneous Forward Voltage @ I PP = 50 A (For Unidirectional Units Only)	V <sub>F</sub>	5	Volts					
Operating Temperature Range	TJ	-55 to +150	°C					
Storage Temperature Range	T <sub>STG</sub>	-55 to +150	°C					

1. Non-repetitive current pulse, per Pulse Waveform graph and derated above  $T_A$  = 25 °C per Pulse Derating Curve.

2. Thermal Resistance Junction to Lead.

- 3. 8.3 ms Single Half-Sine Wave duty cycle = 4 pulses maximum per minute (unidirectional units only).
- 4. Single Phase, Half Wave, 60 Hz, resistive or inductive load. For capacitive load, derate current by 20 %.

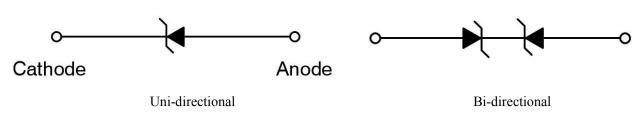


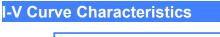
# Automotive and High Reliability TVS Diodes Surface Mount – 5000W > 5.0SMDJ-H Series

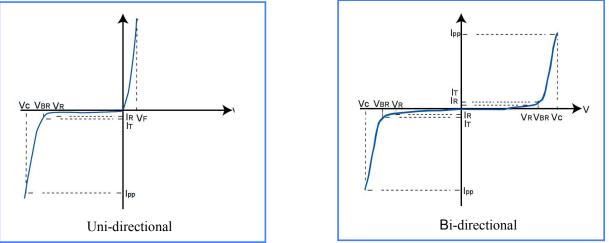
**Electrical Characteristics** ( $T_A$  = 25 °C unless otherwise noted)

Part Number	Part Number	MARKING		Reverse Stand off Voltage V <sub>R</sub>	Herwise noted Breakdown Voltage V <sub>BR</sub> (Volts)@Ir		Test Current	Maximum Reverse Leakage I <sub>R</sub>	Maximum Peak Pulse Current	Maximum Clamping Voltage Vc
(Bi)	(Uni)	BI	UNI	(Volts)	Min .V	Max.V	I⊤(mA)	@ V <sub>R</sub> (µA)	lpp(A)	@I <sub>pp</sub> (V)
5.0SMDJ11CA-H	5.0SMDJ11A-H	HBEN	HPEN	11.0	12.20	13.50	10	800	275.00	18.2
5.0SMDJ12CA-H	5.0SMDJ12A-H	HBEP	HPEP	12.0	13.30	14.70	10	800	252.00	19.9
5.0SMDJ13CA-H	5.0SMDJ13A-H	HBEQ	HPEQ	13.0	14.40	15.90	10	500	233.00	21.5
5.0SMDJ14CA-H	5.0SMDJ14A-H	HBER	HPER	14.0	15.60	17.20	10	200	216.00	23.2
5.0SMDJ15CA-H	5.0SMDJ15A-H	HBES	HPES	15.0	16.70	18.50	1	100	205.00	24.4
5.0SMDJ16CA-H	5.0SMDJ16A-H	HBET	HPET	16.0	17.80	19.70	1	50	193.00	26.0
5.0SMDJ17CA-H	5.0SMDJ17A-H	HBEU	HPEU	17.0	18.90	20.90	1	20	181.00	27.6
5.0SMDJ18CA-H	5.0SMDJ18A-H	HBEV	HPEV	18.0	20.00	22.10	1	10	172.00	29.2
5.0SMDJ20CA-H	5.0SMDJ20A-H	HBEW	HPEW	20.0	22.20	24.50	1	2	155.00	32.4
5.0SMDJ22CA-H	5.0SMDJ22A-H	HBEX	HPEX	22.0	24.40	26.90	1	2	141.00	35.5
5.0SMDJ24CA-H	5.0SMDJ24A-H	HBEZ	HPEZ	24.0	26.70	29.50	1	2	129.00	38.9
5.0SMDJ26CA-H	5.0SMDJ26A-H	HBFE	HPFE	26.0	28.90	31.90	1	2	119.00	42.1
5.0SMDJ28CA-H	5.0SMDJ28A-H	HBFG	HPFG	28.0	31.10	34.40	1	2	110.00	45.4
5.0SMDJ30CA-H	5.0SMDJ30A-H	HBFK	HPFK	30.0	33.30	36.80	1	2	103.00	48.4
5.0SMDJ33CA-H	5.0SMDJ33A-H	HBFM	HPFM	33.0	36.70	40.60	1	2	93.90	53.3
5.0SMDJ36CA-H	5.0SMDJ36A-H	HBFP	HPFP	36.0	40.00	44.20	1	2	86.10	58.1
5.0SMDJ40CA-H	5.0SMDJ40A-H	HBFR	HPFR	40.0	44.40	49.10	1	2	77.60	64.5
5.0SMDJ43CA-H	5.0SMDJ43A-H	HBFT	HPFT	43.0	47.80	52.80	1	2	72.10	69.4
5.0SMDJ45CA-H	5.0SMDJ45A-H	HBFV	HPFV	45.0	50.00	55.30	1	2	68.80	72.7
5.0SMDJ48CA-H	5.0SMDJ48A-H	HBFX	HPFX	48.0	53.30	58.90	1	2	64.70	77.4
5.0SMDJ51CA-H	5.0SMDJ51A-H	HBFZ	HPFZ	51.0	56.70	62.70	1	2	60.70	82.4
5.0SMDJ54CA-H	5.0SMDJ54A-H	HBGE	HPGE	54.0	60.00	66.30	1	2	57.50	87.1
5.0SMDJ58CA-H	5.0SMDJ58A-H	HBGG	HPGG	58.0	64.40	71.20	1	2	53.50	93.6
5.0SMDJ60CA-H	5.0SMDJ60A-H	HBGK	HPGK	60.0	66.70	73.70	1	2	51.70	96.8
5.0SMDJ64CA-H	5.0SMDJ64A-H	HBGM	HPGM	64.0	71.10	78.60	1	2	48.60	103.0
5.0SMDJ70CA-H	5.0SMDJ70A-H	HBGP	HPGP	70.0	77.80	86.00	1	2	44.30	113.0
5.0SMDJ75CA-H	5.0SMDJ75A-H	HBGR	HPGR	75.0	83.30	92.10	1	2	41.40	121.0
5.0SMDJ78CA-H	5.0SMDJ78A-H	HBGT	HPGT	78.0	86.70	95.80	1	2	39.70	126.0
5.0SMDJ85CA-H	5.0SMDJ85A-H	HBGV	HPGV	85.0	94.40	104.00	1	2	36.50	137.0
5.0SMDJ90CA-H	5.0SMDJ90A-H	HBGX	HPGX	90.0	100.00	111.00	1	2	34.30	146.0
5.0SMDJ100CA-H	5.0SMDJ100A-H	HBGZ	HPGZ	100.0	111.00	123.00	1	2	30.90	162.0
5.0SMDJ110CA-H	5.0SMDJ110A-H	HBHE	HPHE	110.0	122.00	135.00	1	2	28.30	177.0
5.0SMDJ120CA-H	5.0SMDJ120A-H	HBHG	HPHG	120.0	133.00	147.00	1	2	26.00	193.0
5.0SMDJ130CA-H	5.0SMDJ130A-H	НВНК	НРНК	130.0	144.00	159.00	1	2	24.00	209.0
5.0SMDJ150CA-H	5.0SMDJ150A-H	HBHM	HPHM	150.0	167.00	185.00	1	2	20.60	243.0
5.0SMDJ160CA-H	5.0SMDJ160A-H	HBHB	HPHP	160.0	178.00	197.00	1	2	19.30	259.0
5.0SMDJ170CA-H	5.0SMDJ170A-H	HBHR	HPHR	170.0	189.00	209.00	1	2	18.20	275.0










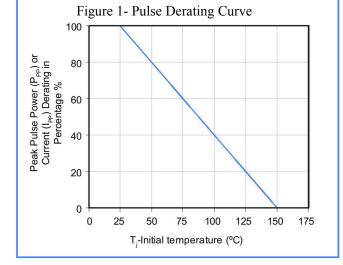
Symbol	Parameter		
I <sub>PP</sub>	Maximum Reverse Peak Pulse Current		
Vc	Clamping Voltage @ IPP		
V <sub>RWM</sub>	Working Peak Reverse Voltage		
I <sub>R</sub>	Maximum Reverse Leakage Current @V RWM		
V BR	Breakdown Voltage @ I⊤		
Ι <sub>Τ</sub>	Test Current		

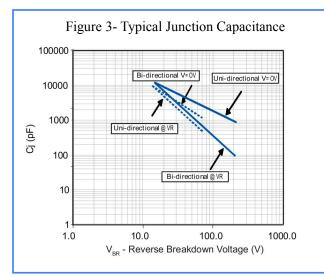


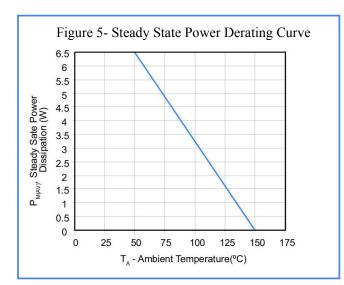
## Automotive and High Reliability TVS Diodes Surface Mount – 5000W > 5.0SMDJ-H Series

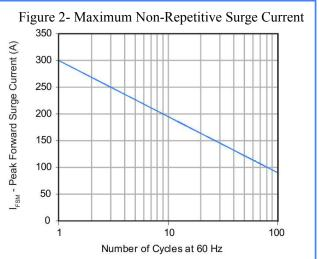
## Rating & Characteristic Curves

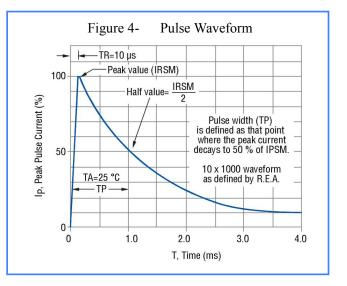


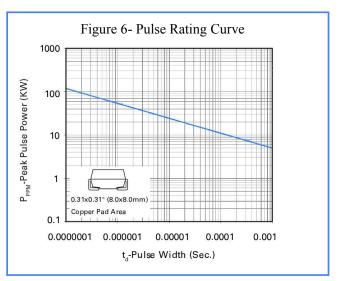










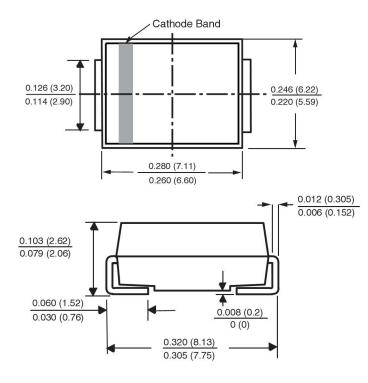


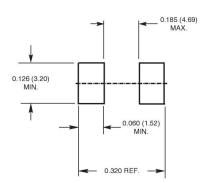


PACKAGE OUTLINE DIMENSIONS in inches (millimeters)

## DO-214AB(SMC)

### Mounting Pad Layout





### Disclaimer

Specifications are subject to change without notice.

The device characteristics and parameters in this data sheet can and do vary in different applications and actual device performance may vary over time.

Users should verify actual device performance in their specific applications.