



20V N-Channel MOSFET

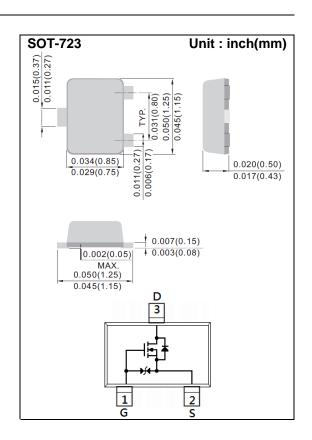
Voltage 20 V Current 0.65 A

Features

- Switching with Low RDS(ON)
- Lead free in compliance with EU RoHS 2011/65/EU directive
- Green molding compound as per IEC61249 Std. (Halogen Free)

Mechanical Data

- Case: SOT-723 Package
- Terminals: Solderable per MIL-STD-750, Method 2026
- Approx. Weight: 0.00005 ounce, 0.0013 gram
- Marking: KF



Maximum Ratings and Thermal Characteristics (T_A=25 °C unless otherwise noted)

PARAMET	SYMBOL	LIMIT	UNITS	
Drain-Source Voltage		V _{DS}	20	V
Gate-Source Voltage		V _{GS}	<u>+</u> 12	V
Continuous Drain Current		I _D	0.65	Α
Pulsed Drain Current		I _{DM}	1.3	Α
Power Dissipation	T _a =25°C	P _D	150	mW
	Derate above 25°C		1.2	mW/°C
Operating Junction and Storage Temperature Range		T_{J}, T_{STG}	-55~150	°C
Typical Thermal resistance				
- Junction to Ambient (Note 1)		$R_{\theta JA}$	833	°C/W





Electrical Characteristics (T_A=25 °C unless otherwise noted)

PARAMETER	SYMBOL	TEST CONDITION	MIN.	TYP.	MAX.	UNITS		
Static (Note 2)								
Drain-Source Breakdown Voltage	BV _{DSS}	V _{GS} =0V, I _D =250uA	20	-	-	V		
Gate Threshold Voltage	$V_{GS(th)}$	$V_{DS}=V_{GS}$, $I_{D}=250uA$	0.35	0.72	1.0	V		
Drain-Source On-State Resistance	R _{DS(on)}	V_{GS} =4.5V, I_{D} = 0.65A	-	0.15	0.38	Ω		
		V_{GS} =2.5V, I_{D} = 0.55A	-	0.21	0.45			
		V_{GS} =1.8V, I_{D} = 0.45A	-	0.31	0.80			
Zero Gate Voltage Drain Current	I _{DSS}	V_{DS} =20V, V_{GS} =0V	-	0.01	1	uA		
Gate-Source Leakage Current	I _{GSS}	V _{GS} = <u>+</u> 12V, V _{DS} =0V	-	<u>+</u> 4	<u>+</u> 50	uA		
Forward Transconductance	g fs	VDS =10V, ID =0.65A	-	1.9	-	S		
Diode Forward Voltage	V_{SD}	I _S =0.15A, V _{GS} =0V	-	0.63	1.2	V		
Dynamic (Note 3)								
Input Capacitance	Ciss	V _{DS} =16V, V _{GS} =0V, f=1.0MHZ	-	62	-			
Output Capacitance	Coss		-	24	-	pF		
Reverse Transfer Capacitance	Crss		-	12	-			
Turn-On Delay Time	td _(on)	V_{DD} =10V, I_{D} =500mA, V_{GS} =4.5V, R_{G} =10 Ω (Note 1,2)	-	3	-	ns		
Turn-On Rise Time	tr		-	23	-			
Turn-Off Delay Time	td _(off)		-	12	-			
Turn-Off Fall Time	tf		-	19	-			

NOTES:

- 1. Reja is surface mounted on a 1 inch FR-4 with 2oz. square pad of copper
- 2. Pulse width<300us, Duty cycle<2%
- 3. Guaranteed by design, not subject to production testing.





TYPICAL CHARACTERISTIC CURVES

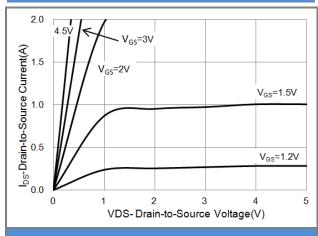


Fig.1 Output Characteristics

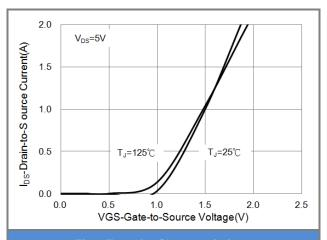


Fig.2 Transfer Characteristics

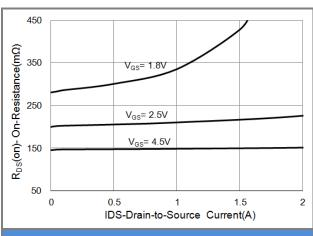


Fig.3 On-Resistance vs. Drain Current

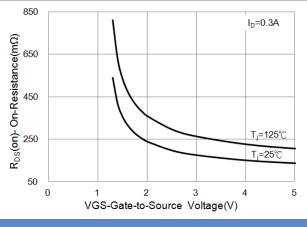
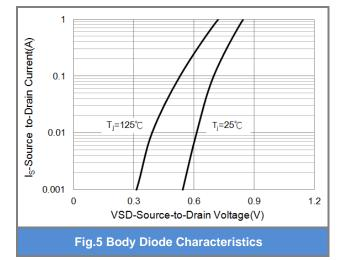
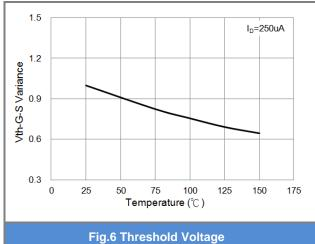


Fig.4 On-Resistance Variation with VGS.





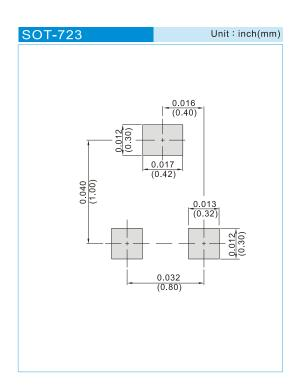




PART NO PACKING CODE VERSION

Part No Packing Code	Package Type	Packing type	Marking	Version
PJV1702_R1_00001	SOT-723	8K pcs / 7" reel	KF	Halogen free

MOUNTING PAD LAYOUT







Disclaimer

- Reproducing and modifying information of the document is prohibited without permission from Panjit International Inc..
- Panjit International Inc. reserves the rights to make changes of the content herein the document anytime without notification. Please refer to our website for the latest document.
- Panjit International Inc. disclaims any and all liability arising out of the application or use of any product including damages incidentally and consequentially occurred.
- Panjit International Inc. does not assume any and all implied warranties, including warranties of fitness for particular purpose, non-infringement and merchantability.
- Applications shown on the herein document are examples of standard use and operation. Customers are
 responsible in comprehending the suitable use in particular applications. Panjit International Inc. makes no
 representation or warranty that such applications will be suitable for the specified use without further testing or
 modification.
- The products shown herein are not designed and authorized for equipments requiring high level of reliability or relating to human life and for any applications concerning life-saving or life-sustaining, such as medical instruments, transportation equipment, aerospace machinery et cetera. Customers using or selling these products for use in such applications do so at their own risk and agree to fully indemnify Panjit International Inc. for any damages resulting from such improper use or sale.
- Since Panjit uses lot number as the tracking base, please provide the lot number for tracking when complaining.