








Bi-directional ESD Protection Diode in DFN1006 Package

1. Features

Capacitance: 15pF(typ.)
 Reverse Working Voltage: 5V
 IEC 61000-4-2 (ESD Air): ±25KV

IEC 61000-4-2 (ESD Contact): ±25KV IEC 61000-4-5 (Lightning 8/20µs): 5A

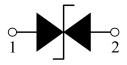
2. Pin Description



3. Applications

- Smart Phone and Tablet PC
- TV and Set Top Box
- Wearable Devices
- PDA

4. Schematic Diagram



5. Order Information

Туре	Package	Size (mm)	Delivery Form	Delivery Quantity
MKT312N15	DFN1006	1.00x0.60x0.37	7" T&R	10,000

6. Limiting Values($T_A = 25$ °C, unless otherwise specified)

Symbol	Parameter	Conditions	Min	Max	Unit
V _{ESD}	Electrostatic Discharge Voltage	IEC 61000-4-2; Contact Discharge	-	±25	kV
		IEC 61000-4-2; Air Discharge	-	±25	kV
P_PP	Peak Pulse Power	t _P = 8/20 μs	-	60	W
ІРРМ	Rated Peak Pulse Current	t _P = 8/20 μs	_	5	Α
T _A	Ambient Temperature Range	-	-55	125	°C
T_{stg}	Storage Temperature Range	-	-55	150	°C

7. Electrical Characteristics(T_A = 25 °C, unless otherwise specified)

Symbol	Parameter	Conditions	Min	Тур.	Max	Unit
V_{RWM}	Reverse Working Voltage	T _A = 25 °C	-	-	5.0	V
V_{BR}	Breakdown Voltage	I _R = 1mA; T _A = 25 °C	5.6	6.5	8.4	V
I_R	Reverse Leakage Current	V _{RWM} = 5V; T _A = 25 °C	-	-	0.1	μΑ
Vc	Clamping Voltage	I _{PP} =1A, t _P =8/20μs	_	-	10	V
		I _{PP} =5A, t _P =8/20μs	_	-	12	V
Сл	Junction Capacitance	$V_R = 0V$, $f = 1 MHz$	-	15	18	pF

8. Typical Characteristics

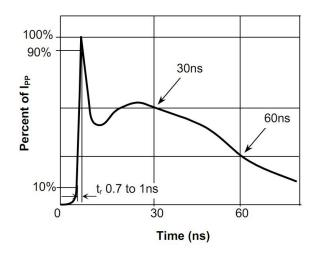


Fig.1 Pulse Waveform-ESD(IEC61000-4-2)

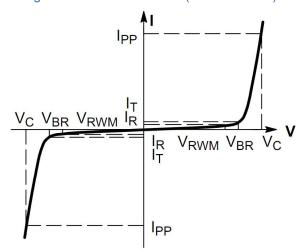


Fig.3 V-I Characteristics for Bidirectional Diode

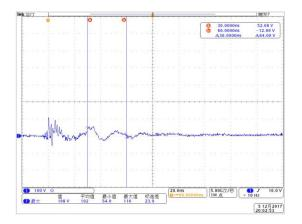


Fig.5 Clamping Voltage at IEC61000-4-2 +8kV Pulse Waveform

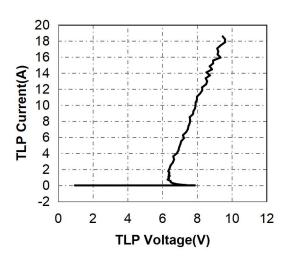


Fig.2 Transmission Line Pulse (TLP)

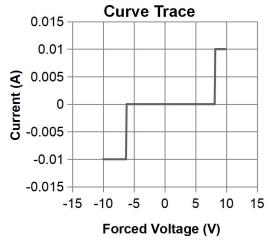


Fig.4 IV Curve

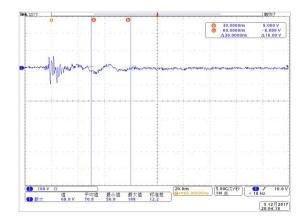


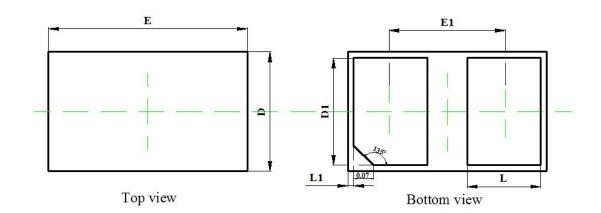
Fig.6 Clamping Voltage at IEC61000-4-2
-8kV Pulse Waveform

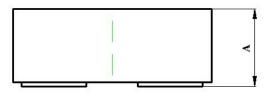


Bi-directional ESD Protection Diode in DFN1006 Package

9. Package Outline Dimensions

DFN1006 Package Outline



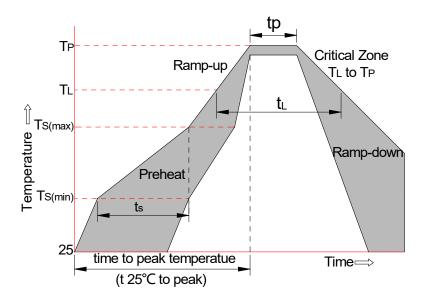


Side view

Symbol	Dimensions In Millimeters		Dimensions In Inches		
	Min	Max	Min	Max	
Α	0.350	0.450	0.014	0.018	
D	0.550	0.650	0.022	0.026	
E	0.950	1.050	0.037	0.041	
D1	0.420	0.520	0.017	0.020	
E1	0.550	0.650	0.022	0.026	
L	0.270	0.370	0.011	0.015	
L1	0.000	0.100	0.000	0.004	

Bi-directional ESD Protection Diode in DFN1006 Package

10. Soldering Parameters



Reflow Condition		Pb-Free Assembly	
Pre-heat	-Temperature Min (T _{s(min)})	+150°C	
	-Temperature Max(T _{s(max)})	+200°C	
	-Time (Min to Max) (ts)	60-180 secs.	
Average ra	mp up rate (Liquid us Temp (T _L) to peak)	3°C/sec. Max	
T _{s(max)} to T _L - Ramp-up Rate		3°C/sec. Max	
Reflow	-Temperature(T _L)(Liquid us)	+217°C	
	-Temperature(t∟)	60-150 secs.	
Peak Temp (T _p)		+260(+0/-5)°C	
Time within 5°C of actual Peak Temp (t _p)		30 secs. Max	
Ramp-down Rate		6°C/sec. Max	
xTime 25°C to Peak Temp (T _P)		8 min. Max	
Do not exceed		+260°C	





DFN1006



Bi-directional ESD Protection Diode in DFN1006 Package

11. Contact Information

Online product information is available at www.mkfounder.com

Buy our products or get free samples, for further information and requests,

Please e-mail us at:sales@mkfounder.com

12. Copyrights & Disclaimer

Copyright MK Founder, trademarks Registered. All rights reserved. The material herein may not be reproduced, adapted, merged, translated, stored, or used without the prior written consent of the copyright owner.

Devices sold by MK Founder are covered by the warranty and patent indemnification provisions appearing in its General Terms of Trade. MK Founder makes no warranty, express, statutory, implied, or by description regarding the information set forth herein.

MK Founder reserves the right to change specifications and prices at any time and without notice. Therefore, prior to designing this product into a system, it is necessary to check with MK Founder for current information.

This product is intended for use in commercial applications.

Applications requiring extended temperature range, unusual environmental requirements, or high reliability applications, such as military, medical life-support or life-sustaining equipment are specifically not recommended without additional processing by MK Founder for each application.

This product is provided by MK Founder "AS IS" and any express or implied warranties, including, but not limited to th implied warranties of merchantability and fitness for a particular purpose are disclaimed.

MK Founder shall not be liable to recipient or any third party for any damages, including but not limited to personal injury, property damage, loss of profits, loss of use, interruption of business or indirect, special, incidental or consequential damages, of any kind, in connection with or arising out of the furnishing, performance or use of the technical data herein. No obligation or liability to recipient or any third party shall arise or flow out of MK Founder rendering of technical or other services.

13. Reversion History

Document ID	Release Date	Sheet Status	Change Notice	Supersedes
0.1	08-Mar-2018	Product datasheet	-	-
0.2	14-Aug-2018	Product datasheet	Change Dimension	-